



Admitting Diverse Classes: Strategies, Barriers, and Possibilities for Using MCAT Scores in Context

Learn Serve Lead 2021





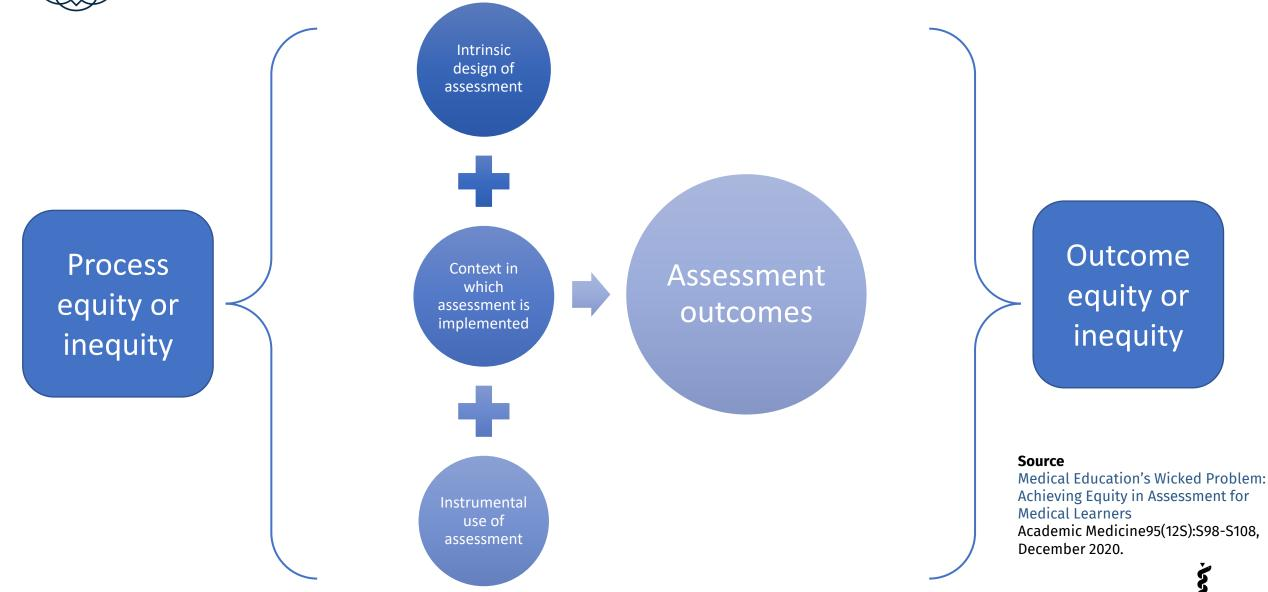


Catherine Lucey, MD, MACP Executive Vice Dean and Vice Dean for Education Online Profile





Equity and the MCAT Exam



LEARN SERVE LEAD



You don't have to see the whole staircase, just take the first step.

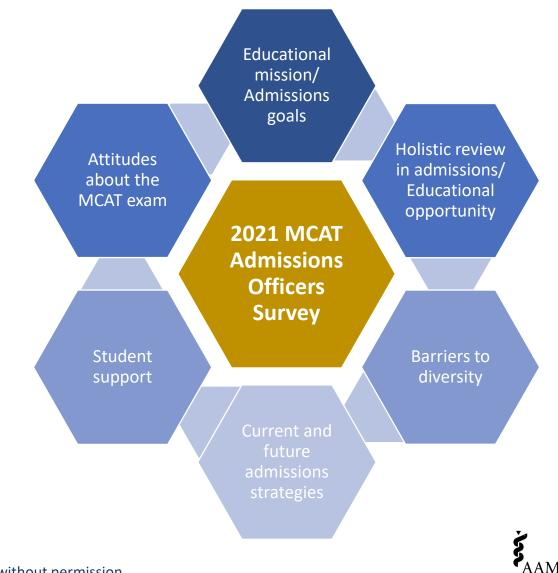
- Dr. Martin Luther King Jr.





About the 2021 MCAT Admissions Officers Survey

- ✓ What are schools trying to accomplish?
- ✓ What gets in the way?
- ✓ How are they currently doing it?
- ✓ Where are the opportunities for improvement?





Diversity Is a Common Focus Across Schools

National Data from 2021 AO Survey

Geographic location

- 83% Medically underserved areas
- 72% In-state
- > 70% Rural
- 62% Tribal
- 48% Urban

98%

of schools consider contributing to a diverse physician workforce important to their missions

Individual characteristics

- > 99% URM
- 97% Experienced disadvantage
- ➢ 96% Low-SES
- 92% 1st Generation
- 47% Multilingual

Undergraduate experience

- 35% Under-resourced university
- 21% Non-science major
- 19% Community college





Promising Practices at Boston University, Morehouse School of Medicine, and University of Illinois-Chicago





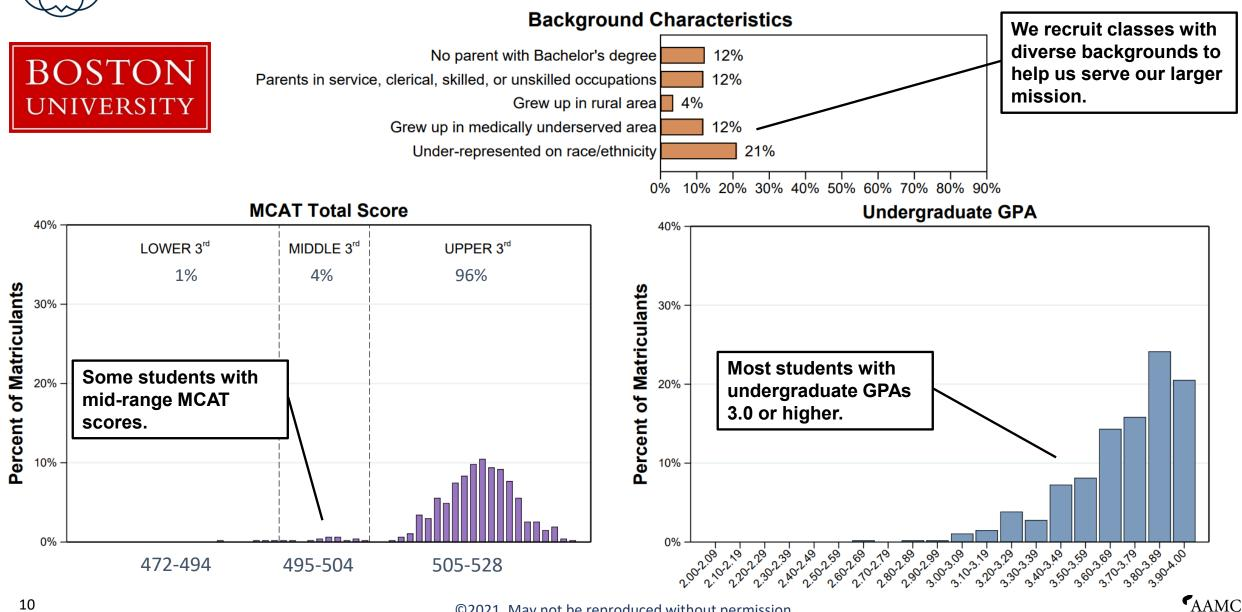
BOSTON UNIVERSITY

Kristen Goodell, MD Associate Dean of Admissions Online Profile





2018-2020 Matriculants (N = 468)



©2021. May not be reproduced without permission.

LEARN SERVE LEAD



How do you put MCAT scores in context during the admissions process?





ta

10

 \mathbf{O}

use

Most

MCAT Scores/UGPAs in Context

National Data from 2021 AO Survey

Educational data

Upward/downward college grade trends (95%) BCPM coursework/ grades (87%) Post-college coursework/degrees (≥81%) Letters of recommendation (81%) Required coursework (77%)

Background/experience data

Evidence of grit (98%) 1st gen, lower-SES, URM (≥94%) Work experience (93%) Essays/personal statements (91%)

College data

Prehealth advisor (29%)Average MCAT/UGPA (29%)% graduates who continue education (29%)Graduation rate (29%)

High school data

% who go to college (35%) Average SAT/ACT score (20%) Graduation rate (25%)

Community data

Poverty rate (33%) Housing stability (36%) % single-parent households (38%) Crime rate (28%)

Š







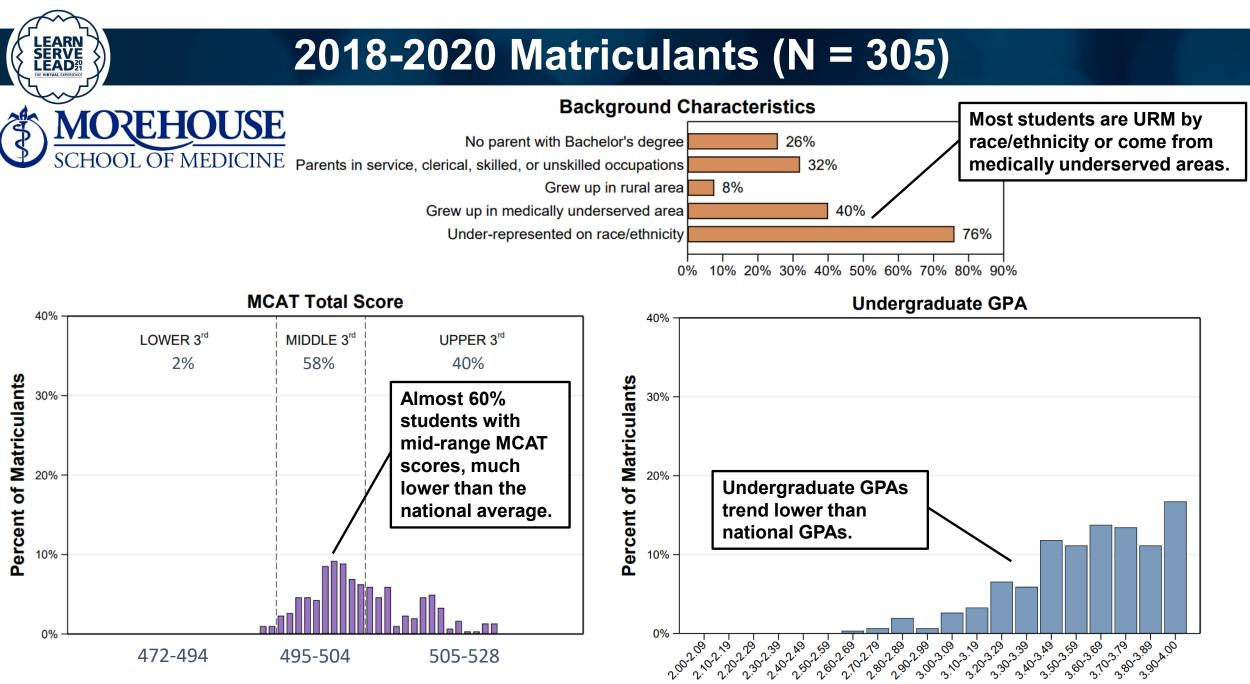


Ngozi Anachebe, MD, PharmD, FACOG Senior Associate Dean Admissions & Student Affairs

*Now Vice Dean for Educational Affairs at Wright State University Boonshoft School of Medicine



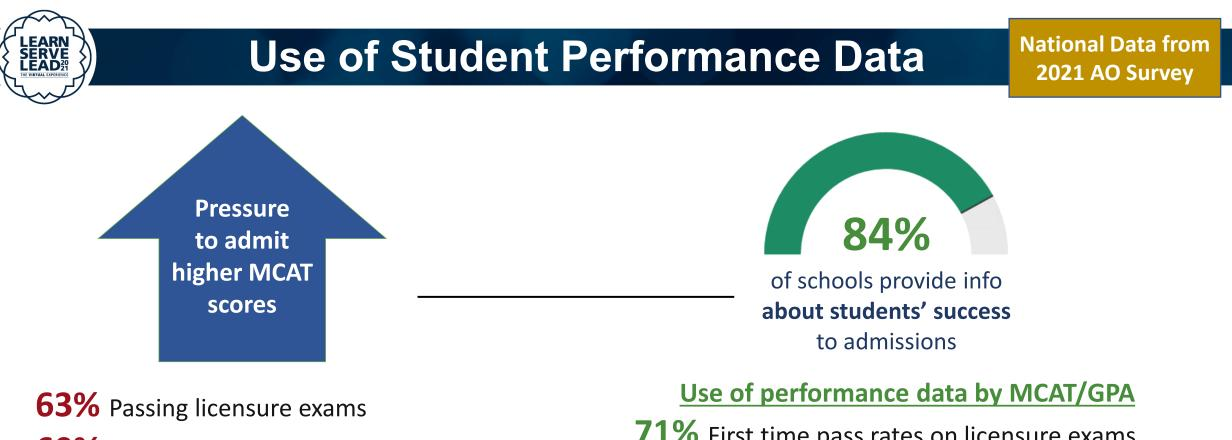






How do you use student performance data in feedback systems between admissions, medical education, and student affairs?





60% Matching to residency

58% Graduating on time/+1

52% Financial & social risks of not graduating

31% USNWR ranking

30% Expectations from administration/board

71% First time pass rates on licensure exams

58% Graduation rates

38% Match rates

14%-29% would use these data if available





©2021. May not be reproduced without permission.

Š AAMC



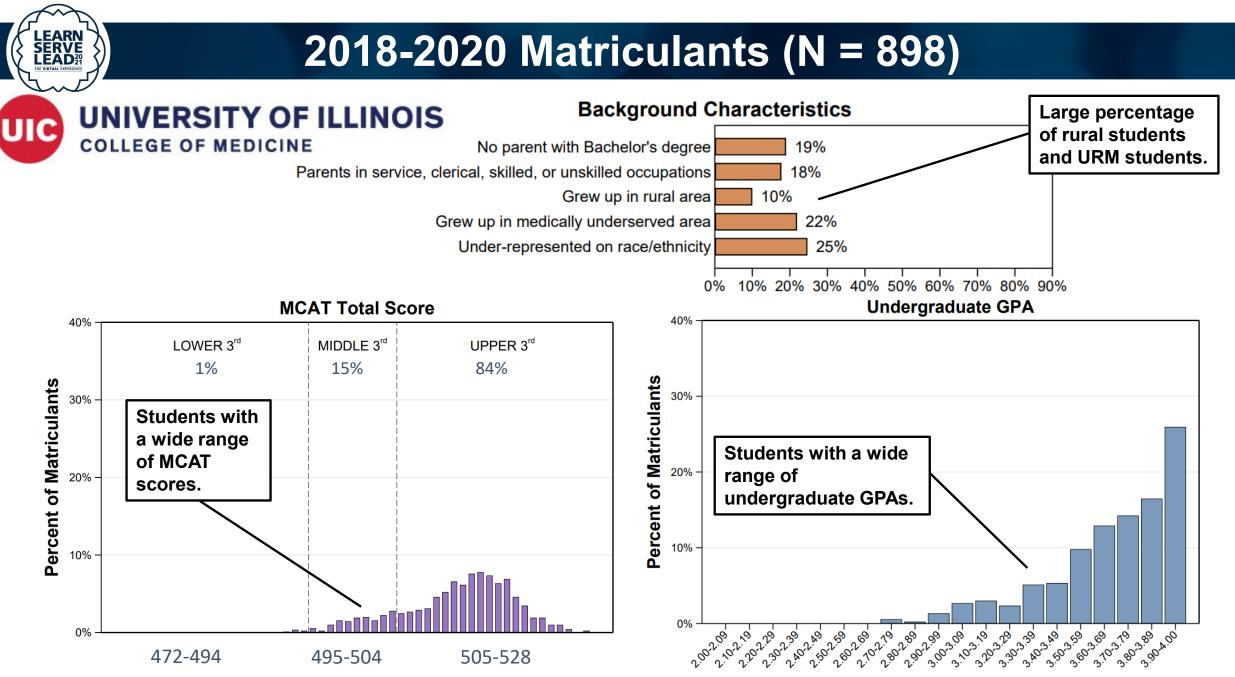


Leila Amiri, PhD Assistant Dean of Admissions and Recruitment









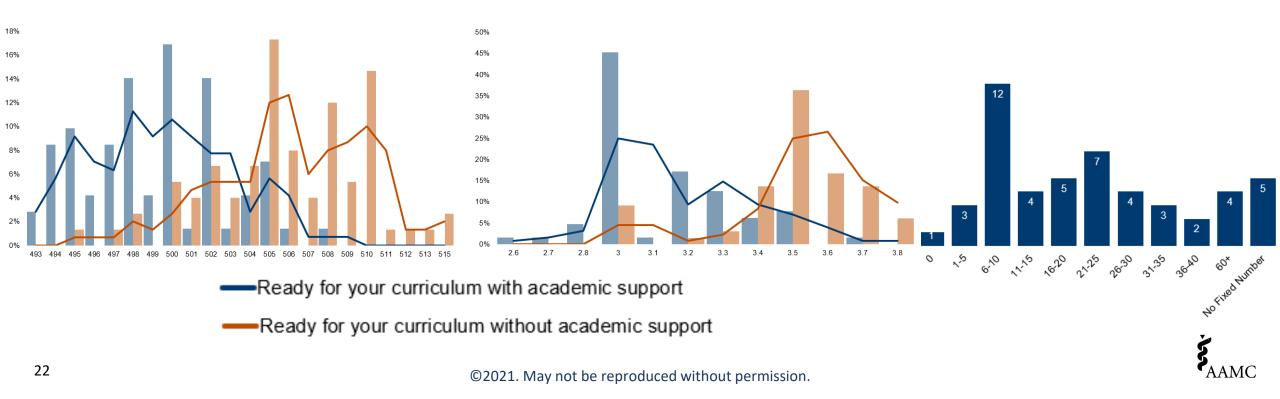


How do you support the students you admit?





The MCAT/GPA thresholds for students who can succeed with/without academic support and the number of students supportable in each entering class are wide-ranging across schools.





Schools Support Their Students in Different Ways

National Data from 2021 AO Survey

Most offered services

Wellness and counseling services

Step 1 prep

Content tutoring

Pre-matriculation program on foundational sciences

Deceleration with one extra year

Post-matriculation coursework on foundational sciences east offered services





AAMC

